


THE LEADING FORCE behind liquids[™] since 1857



A Series General Purpose Pumps

General Purpose Pumps for Pressure Lubrication, Hydraulic Service, Fuel Supply and General Transfer

The Roper Pump Family of Gear Pumps

	Typical Applications	Primary Features
3600	 Mix, circulate, and transfer viscous liquids Gasoline, asphalt, molasses Ink, roofing compounds, oils 	 Precise tolerances for maximum efficiency Direct drive or built-on gear reducers Bi-directional rotation* Configurations available for close coupled drive and close coupled hydraulic drive
Z	■ Industrial applications requiring a special mechanical seal	 ANSI Flanges Many parts interchangeable with 3600 Series Direct drive or built-on gear reducers Bi-directional rotation* Configurations available for close coupled drive and close coupled hydraulic drive
3800	■ Oilfields including light & heavy crude oil ■ Kerosene mixtures, condensates and hot oils	 Sealed ball bearings Quadruple grease purged lip seals Helical gears for quiet operation Bi-directional rotation*
Bulk	■ Fuels, solvents, petrochemicals ■ Residual fuel oils, molasses, resins ■ Tankers, barges, process plants, refineries	 Large ports (6" and 8" available) allow more efficient transfer of fluids Thru port design allows for lower inlet and outlet losses
2600	 Hydroseeding Grouting, seal coating, oil and sand Wastewater, waste oil, sludge, slurries Brine, paper pulp, fertilizer feeds 	Rubber covered gears Bi-directional rotation Abrasive applications; up to pea size particles
٧	 Pressure lubrication Hydraulic service General transfer applications 	■ Operates at motor speeds ■ Bi-directional rotation* ■ Close coupled capability
2835	■ Roofing Compounds ■ Molasses ■ Feed Supplements	■ Operates at standard motor speeds ■ Large ports allow easier fluid entry ■ Built-in relief valve
^	 Hazardous liquid transfer "Zero leakage" applications due to environmental concerns Chemical and petroleum applications 	 Mag-drive, sealless design eliminates seal repair costs and down time C-face mount eliminates misalignment Bi-directional rotation and self-priming
F	 Hydraulic power for lifts, machine actuation, fuel burners, and blenders General transfer of oil and petroleum fluids 	 2 inlet ports, 2 outlet ports allows multiple piping arrangements (except F150 - F300) High Pressure Range Maintain pump without pipe removal
ROC	 Chemical processing Pharmaceutical industry Injection or transfer of acids & solvents 	■ Stainless steel construction ■ Bi-directional rotation* ■ Mag-drive, sealless option (X5-03 only)
9622	■ Chemical and transport applications ■ Corrosive liquid transfer	■ 316SS Housing ■ 17-4 PH SST Gears / Shafts ■ Built-in Relief Valve
PC	■ Viscous, abrasive and solids-containing liquids ■ Transfer of wastewater sludge, polymers, grouts, paints and adhesives	■ Pulsation free pumping ■ High suction lift capabilities ■ Ideal for shear sensitive liquids

*Pump reconfiguration may be required.





General Purpose Pumps for Pressure Lubrication, Hydraulic Service, Fuel Supply and General Transfer

Up to 59 GPM • Up to 300 PSI

Roper Series A pumps are adaptable to a wide range of applications, pumping clean fluids such as pressure lubrication, hydraulic service, fuel supply or general liquid transfer.

These pumps are designed to operate at standard motor speeds, with provisions for flange or foot mounting. The internal bearings are lubricated by the fluid being pumped. With only two moving parts, the pumps run quietly.

They are manufactured and assembled with close tolerances, and regularly tested to insure dependable performance. Factory assembled for clockwise rotation (facing the pump drive shaft end), most may be reassembled for operation with equal efficiency in a counter-clockwise rotation.

MATERIALS OF CONSTRUCTION

Standard Fitted

Housing	Cast Iron
Gears	Ductile Iron* Hardened Steel*
Bearings	Bronze
Idler Shafts	Ductile Iron* Steel**
Drive Shafts	Hardened Steel

Optional Materials

Housing	Ductile Iron***
Bearings	Iron. Carbon

^{*06} and larger sizes. **03 and smaller sizes. *** In 005, 01 and 02 sizes

FEATURES

- Designed to operate at standard motor speeds
- Bi-directional rotation

Quiet-Running Helical Gears

Accurate machining insures:

- proper meshing
- reduced friction and vibration
- quiet, efficient operation
- long life

Long-Lasting Bearing Surfaces

- Bearings are special wear-resistant, high-lead bronze. (Iron and carbon bearings are available.)
- Four heavy duty sleeve bearings give positive support to pumping gears and insure long, efficient service.

Precise, Rugged, Maintenance-Friendly Design

- All castings are cast iron.
- Precise manufacturing tolerances provide minimum clearances for maximum pumping efficiency.
- Large, hardened steel dowel pins insure positive alignment between the faceplate, case, and backplate.


THE LEADING FORCE behind liquids[™] since 1857

Capacities & Nomenclature

A SERII	S NOMENCLATURE							
	1 - Foot Mounted	25 - Baseplate Mounted						
Model	2 - Foot Mounted with Relief Valve	26 - Baseplate Mounted with Relief Valve						
Model	17 - Flange Mounted	33 - Close Coupled						
	18 - Flange Mounted with Relief Valve	34 - Close Coupled with Relief Valve						
	AL - Lip Seal							
Seal	AM - Mechanical Seal							
Option	Option AP - Packed Box							
	AE - Mechanical Seal (AE Series Only)							
	005 - 0.05 Gal /100 Rev [0.19 L /100 Rev]	12 - 1.3 Gal/100 Rev [4.92 L/100 Rev]						
	01 - 0.1 Gal /100 Rev [0.38 L /100 Rev]	16 - 1.7 Gal/100 Rev [6.44 L/100 Rev]						
Size*	02 - 0.2 Gal /100 Rev [0.76 L /100 Rev]	21 - 2.2 Gal/100 Rev [8.33 L/100 Rev]						
[AL, AM, AP]	03 - 0.3 Gal /100 Rev [1.14 L/100 Rev]	27 - 2.7 Gal/100 Rev [10.22 L/100 Rev]						
	06 - 0.6 Gal /100 Rev [2.27 L/100 Rev]	32 - 3.3 Gal/100 Rev [12.49 L/100 Rev]						
	08 - 0.9 Gal /100 Rev [3.41 L /100 Rev]	40 - 4.2 Gal /100 Rev [15.90 L /100 Rev]						
Size	19 - 1.9 Gal /100 Rev [7.19 L /100 Rev]	54 - 5.4 Gal /100 Rev [20.44 L /100 Rev]						
[AE Series]	29 - 2.9 Gal /100 Rev [10.98 L /100 Rev]	75 - 7.5 Gal /100 Rev [28.39 L /100 Rev]						

*Size: approximate	theoretical	flow rate	[not including	slip]
--------------------	-------------	-----------	----------------	-------

EXAMPLE: 17AM32	17 Model	AM Seal Option	32 Size	Type 1 Internal Construction
EXAMPLE: 2AE54	2 Model	AE Seal Option	54 Size	Type 1 Internal Construction





Mechanical seals are for those applications where product leakage is unacceptable. The mechanical seal uses less power than the packed box and, under proper conditions, has a longer service life. It does not require adjustment. Our standard mechanical seal is an elastomeric bellows type seal, with a temperature limit of 212°F (100°C). Special fitting is available for higher temperature applications.




These are positive driven seals with a PTFE wedge, for use where corrosive and/or viscous liquids are being processed. Wedge construction of the secondary sealing element virtually eliminates leakage. These seals have a temperature limit of 450°F (232°C). Special fitting is available for higher temperature applications.


Pump Seals

Flange Mounted Foot Mounted



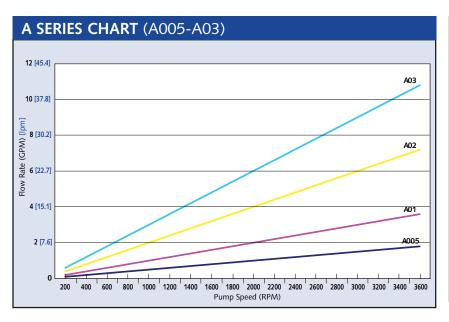


The packed box seal is suited for general purpose applications. The standard packing has a temperature limit of 250°F (121°C), with special fitting available for higher temperature applications. The gland should be adjusted to allow slight seepage.



The lip seal is suitable for low pressure sealing of lubricating fluids. The standard seal has a temperature limit of 212°F (100°C). Special fitting is available for higher temperature applications. Available in CW rotation only and 100 psi maximum discharge.

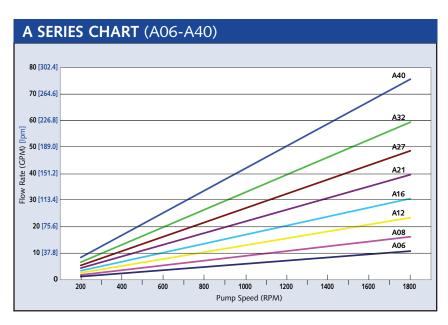
A Series Performance Charts



SIZE		RPM		3600 RPM				
Pump	PSI [bar]	SSU	30	100	1000	5000	30	
	50 [3.5]	GPM [l/min] HP [kW]	1.62 [6.1] 0.41 [0.3]	1.78 [6.7] 0.32 [0.2]	1.83 [6.9] 0.53 [0.4]	1.83 [6.9] 0.84 [0.6]	0.7 [2.6] 0.17 [0.1]	
005	150 [10.3]	GPM [l/min] HP [kW]	1.3 [4.9] 0.8 [0.6]	1.71 [6.5] 0.47 [0.4]	1.83 [6.9] 0.64 [0.5]	1.83 [6.9] 0.95 [0.7]	0.38 [1.4] 0.33 [0.2]	
	300 [20.7]	GPM [l/min] HP [kW]		1.62 [6.1] 0.69 [0.5]	1.82 [6.9] 0.8 [0.6]	1.83 [6.9] 1.11 [0.8]		
	50 [3.5]	GPM [l/min] HP [kW]	3.4 [12.9] 0.36 [0.3]	3.55 [13.4] 0.4 [0.3]	3.59 [13.6] 0.7 [0.5]	3.59 [13.6] 1.1 [0.8]	1.6 [6.1] 0.14 [0.1]	
01	150 [10.3]	GPM [l/min] HP [kW]	2.99 [11.3] 0.8 [0.6]	3.44 [13.0] 0.68 [0.5]	3.59 [13.6] 0.91 [0.7]	3.59 [13.6] 1.28 [1.0]	1.19 [4.5] 0.32 [0.2]	
	300 [20.7]	GPM [l/min] HP [kW]		3.26 [12.3] 1.03 [0.8]	3.58 [13.6] 1.23 [0.9]	3.59 [13.6] 1.6 [1.2]		
	50 [3.5]	GPM [l/min] HP [kW]	7.01 [26.5] 0.48 [0.4]	7.35 [27.8] 0.52 [0.4]	7.53 [28.5] 0.82 [0.6]	7.55 [28.6] 1.19 [0.9]	3.23 [12.2] 0.2 [0.1]	
02	150 [10.3]	GPM [l/min] HP [kW]	6.26 [23.7] 1.15 [0.9]	7.09 [26.8] 1.03 [0.8]	7.48 [28.3] 1.26 [0.9]	7.54 [28.5] 1.63 [1.2]	2.48 [9.4] 0.5 [0.4]	
	300 [20.7]	GPM [l/min] HP [kW]		5.8 [22.0] 1.7 [1.3]	7.42 [28.1] 1.92 [1.4]	7.52 [28.5] 2.29 [1.7]		
	50 [3.5]	GPM [l/min] HP [kW]	10.42 [39.4] 0.7 [0.5]	11.05 [41.8] 0.68 [0.5]	11.41 [43.2] 0.94 [0.7]	11.49 [43.5] 1.29 [1.0]	4.66 [17.6] 0.34 [0.3]	
03	150 [10.3]	GPM [l/min] HP [kW]	9.3 [35.2] 1.6 [1.2]	10 [37.9] 1.6 [1.2]	11.32 [42.9] 1.61 [1.2]	11.45 [43.3] 1.96 [1.5]	3.66 [13.9] 0.85 [0.6]	
	300 [20.7]	GPM [l/min] HP [kW]		9.5 [36.0] 2.6 [1.9]	11.21 [42.4] 2.61 [1.9]	11.41 [43.2] 2.96 [2.2]		

Performance figures show maximum horsepower requirements for minimum rated gallons per minute at the various speeds, viscosities and pressures. The charts are intended as a guide for conditions at the pump. In determining the proper conditions of operation for the pump, many factors must be considered including inlet conditions, liquid characteristics, and temperature.

If there is any question concerning these charts or the recommended operating conditions, please consult your Roper distributor, district representative, or the home office.



_						
SIZE		RPM		180	0 RPM	
Pump	PSI [bar]	SSU	30	100	1000	5000
	50 [3.5]	GPM [l/min] HP [kW]	10.6 [40.1] 0.88 [0.7]	10.9 [41.3] 0.88 [0.7]	11.2 [42.4] 1.33 [1.0]	11.2 [42.4] 2.08 [1.6]
06	100 [6.9]	GPM [l/min] HP [kW]	9.8 [37.1] 1.21 [0.9]	10.4 [39.4] 1.21 [0.9]	11 [41.6] 1.66 [1.2]	11.1 [42.0] 2.41 [1.8]
	150 [10.3]	GPM [l/min] HP [kW]	8.7 [32.9] 1.54 [1.1]	9.8 [37.1] 1.54 [1.1]	10.8 [40.9] 1.99 [1.5]	11 [41.6] 2.74 [2.0]
	50 [3.5]	GPM [l/min] HP [kW]	15.5 [58.7] 1.7 [1.3]	15.8 [59.8] 1.7 [1.3]	16.1 [60.9] 1.7 [1.3]	16.1 [60.9] 2.1 [1.6]
08	100 [6.9]	GPM [l/min] HP [kW]	14.6 [55.3] 2.2 [1.6]	15.3 [57.9] 2.2 [1.6]	15.9 [60.2] 2.2 [1.6]	16 [60.6] 2.6 [1.9]
	150 [10.3]	GPM [l/min] HP [kW] GPM [l/min]	13.6 [51.5] 2.6 [1.9]	14.7 [55.6] 2.6 [1.9] 22.2 [84.0]	15.7 [59.4] 2.6 [1.9] 23 [87.1]	16 [60.6] 3.1 [2.3]
	50 [3.5]	GPM [l/min] HP [kW] GPM [l/min]	21.4 [81.0] 1.7 [1.3] 19.9 [75.3]	22.2 [84.0] 1.8 [1.3] 21.4 [81.0]	23 [87.1] 2.3 [1.7] 22.7 [85.9]	23.2 [87.8] 2.7 [2.0] 23 [87.1]
12	100 [6.9]	HP [kW]	2.3 [1.7] 18.4 [69.7]	2.5 [1.9] 20.5 [77.6]	3 [2.2] 22.4 [84.8]	3.4 [2.5] 22.9 [86.7]
	150 [10.3] 50	HP [kW]	3 [2.2] 27.8 [105.2]	3.2 [2.4] 29.2 [110.5]	3.7 [2.8] 30.4 [115.1]	4.1 [3.1] 30.8 [116.6]
	[3.5]	HP [kW]	2.1 [1.6] 25.7 [97.3]	2.3 [1.7] 2.8 [106.0]	2.6 [1.9] 30 [113.6]	3.4 [2.5] 30.6 [115.8]
16	[6.9]	HP [kW]	3 [2.2]	3.2 [2.4] 26.8 [101.4]	3.5 [2.6] 29.6 [112.0]	4.3 [3.2] 30.4 [115.1]
	[10.3] 50	HP [kW]	34.5 [130.6]	4.1 [3.1] 36.6 [138.5]	4.4 [3.3] 38.5 [145.7]	5.2 [3.9] 39.1 [148.0]
	[3.5]	HP [kW]	2.7 [2.0] 31.7 [120.0]	2.8 [2.1] 35 [132.5]	3 [2.2] 37.9 [143.5]	4.1 [3.1] 38.8 [146.9]
21	100 [6.9]	HP [kW]	3.8 [2.8]	3.9 [2.9] 33.4 [126.4]	4.1 [3.1] 37.4 [141.6]	5.3 [4.0] 38.5 [145.7]
	[10.3] 50	HP [kW]	42.6 [161.3]	5.1 [3.8] 45.5 [172.2]	5.3 [4.0] 48.1 [182.1]	6.4 [4.8] 48.8 [184.7]
	[3.5]	HP [kW]	3.3 [2.5]	3.3 [2.5] 43.4 [164.3]	3.5 [2.6] 47.3 [179.0]	4.9 [3.7] 48.4 [183.2]
27	[6.9]	HP [kW]		43.4 [164.3] 4.7 [3.5] 41.4 [156.7]	47.5 [179.0] 4.9 [3.7] 46.6 [176.4]	6.3 [4.7] 48.1 [182.1]
	[10.3] 50	HP [kW]	50.8 [192.3]	6.2 [4.6] 54.3 [205.5]	6.3 [4.7] 57.6 [218.0]	7.7 [5.7] 58.5 [221.4]
20	[3.5]	HP [kW]	3.9 [2.9]	3.9 [2.9] 51.8 [196.1]	4.1 [3.1] 56.7 [214.6]	5.7 [4.3] 58.1 [219.9]
32	[6.9]	HP [kW]		5.6 [4.2] 49.4 [187.0]	5.8 [4.3] 55.8 [211.2]	7.5 [5.6] 57.7 [218.4]
	[10.3]	HP [kW]	66.5 [251.7]	7.3 [5.4] 70.3 [266.1]	7.5 [5.6] 73.7 [279.0]	9.2 [6.9] 74.7 [282.8]
46	[3.5]	HP [kW]	4.6 [3.4]	4.8 [3.6] 67.3 [254.8]	5.8 [4.3] 72.7 [275.2]	9.1 [6.8] 74.1 [280.5]
40	[6.9]	HP [kW]		6.9 [5.1] 64.6 [244.5]	7.9 [5.9] 71.9 [272.2]	11.2 [8.4]
	[10.3]	HP [kW]		9.1 [6.8]	10.1 [7.5]	13.4 [10.0]

1800	RPM			1200	RPM			900	RPM			720	RPM	
100	1000	5000	30	100	1000	5000	30	100	1000	5000	30	100	1000	5000
0.87 [3.3] 0.14 [0.1]	0.91 [3.4] 0.21 [0.2]	0.91 [3.4] 0.34 [0.3]	0.39 [1.5] 0.06 [0.0]	0.56 [2.1] 0.06 [0.0]	0.61 [2.3] 0.13 [0.1]	0.61 [2.3] 0.21 [0.2]	0.24 [0.9] 0.05 [0.0]	0.41 [1.6] 0.05 [0.0]	0.45 [1.7] 0.09 [0.1]	0.45 [1.7] 0.15 [0.1]	0.15 [0.6] 0.04 [0.0]	0.32 [1.2] 0.04 [0.0]	0.36 [1.4] 0.06 [0.0]	0.36 [1.4] 0.12 [0.1]
0.79 [3.0] 0.21 [0.2]	0.91 [3.4] 0.26 [0.2]	0.91 [3.4] 0.39 [0.3]		0.48 [1.8] 0.1 [0.1]	0.61 [2.3] 0.15 [0.1]	0.61 [2.3] 0.24 [0.2]		0.33 [1.2] 0.08 [0.1]	0.45 [1.7] 0.11 [0.1]	0.45 [1.7] 0.18 [0.1]		0.24 [0.9] 0.06 [0.0]	0.36 [1.4] 0.09 [0.1]	0.36 [1.4] 0.14 [0.1]
	0.9 [3.4] 0.34 [0.3]	0.91 [3.4] 0.47 [0.4]		0.39 [1.5] 0.15 [0.1]	0.61 [2.3] 0.2 [0.1]	0.61 [2.3] 0.3 [0.2]		0.24 [0.9] 0.12 [0.1]	0.44 [1.7] 0.15 [0.1]	0.45 [1.7] 0.22 [0.2]			0.35 [1.3] 0.12 [0.1]	0.36 [1.4] 0.17 [0.1]
1.75 [6.6] 0.16 [0.1]	1.79 [6.8] 0.26 [0.2]	1.79 [6.8] 0.39 [0.3]	1 [3.8] 0.09 [0.1]	1.15 [4.4] 0.09 [0.1]	1.19 [4.5] 0.15 [0.1]	1.19 [4.5] 0.26 [0.2]	0.7 [2.6] 0.06 [0.0]	0.85 [3.2] 0.06 [0.0]	0.89 [3.4] 0.1 [0.1]	0.89 [3.4] 0.18 [0.1]	0.52 [2.0] 0.05 [0.0]	0.67 [2.5] 0.05 [0.0]	0.71 [2.7] 0.07 [0.1]	0.71 [2.7] 0.13 [0.1]
1.64 [6.2] 0.29 [0.2]	1.79 [6.8] 0.37 [0.3]	1.79 [6.8] 0.5 [0.4]		1.04 [3.9] 0.16 [0.1]	1.19 [4.5] 0.22 [0.2]	1.19 [4.5] 0.33 [0.2]		0.74 [2.8] 0.11 [0.1]	0.89 [3.4] 0.15 [0.1]	0.89 [3.4] 0.23 [0.2]		0.56 [2.1] 0.09 [0.1]	0.71 [2.7] 0.12 [0.1]	0.71 [2.7] 0.17 [0.1]
1.46 [5.5] 0.45 [0.3]	1.78 [6.7] 0.52 [0.4]	1.79 [6.8] 0.65 [0.5]		0.86 [3.3] 0.27 [0.2]	1.18 [4.5] 0.33 [0.2]	1.19 [4.5] 0.44 [0.3]		0.56 [2.1] 0.19 [0.1]	0.88 [3.3] 0.23 [0.2]	0.89 [3.4] 0.31 [0.2]		0.38 [1.4] 0.15 [0.1]	0.7 [2.6] 0.18 [0.1]	0.71 [2.7] 0.24 [0.2]
3.57 [13.5] 0.22 [0.2]	3.75 [14.2] 0.32 [0.2]	3.77 [14.3] 0.45 [0.3]	1.97 [7.5] 0.13 [0.1]	2.31 [8.7] 0.13 [0.1]	2.49 [9.4] 0.19 [0.1]	2.51 [9.5] 0.3 [0.2]	1.34 [5.1] 0.09 [0.1]	1.68 [6.4] 0.09 [0.1]	1.86 [7.0] 0.13 [0.1]	1.88 [7.1] 0.21 [0.2]	0.96 [3.6] 0.07 [0.1]	1.3 [4.9] 0.07 [0.1]	1.48 [5.6] 0.1 [0.1]	1.5 [5.7] 0.15 [0.1]
3.31 [12.5] 0.46 [0.3]	3.7 [14.0] 0.54 [0.4]	3.76 [14.2] 0.67 [0.5]		2.05 [7.8] 0.28 [0.2]	2.44 [9.2] 0.34 [0.3]	2.51 [9.5] 0.45 [0.3]		1.42 [5.4] 0.2 [0.1]	1.81 [6.9] 0.24 [0.2]	1.88 [7.1] 0.32 [0.2]		1.04 [3.9] 0.16 [0.1]	1.44 [5.5] 0.19 [0.1]	1.5 [5.7] 0.24 [0.2]
2.96 [11.2] 0.8 [0.6]	3.64 [13.8] 0.87 [0.6]	3.74 [14.2] 1 [0.7]		1.7 [6.4] 0.5 [0.4]	2.38 [9.0] 0.56 [0.4]	2.5 [9.5] 0.67 [0.5]		1.07 [4.1] 0.37 [0.3]	1.75 [6.6] 0.4 [0.3]	1.87 [7.1] 0.48 [0.4]			1.37 [5.2] 0.32 [0.2]	1.49 [5.6] 0.37 [0.3]
5.29 [20.0] 0.33 [0.2]	5.65 [21.4] 0.45 [0.3]	5.73 [21.7] 0.62 [0.5]	2.74 [10.4] 0.2 [0.1]	3.37 [12.8] 0.2 [0.1]	3.73 [14.1] 0.29 [0.2]	3.82 [14.5] 0.46 [0.3]	1.78 [6.7] 0.15 [0.1]	2.41 [9.1] 0.15 [0.1]	2.77 [10.5] 0.21 [0.2]	2.86 [10.8] 0.34 [0.3]	1.2 [4.5] 0.12 [0.1]	1.83 [6.9] 0.12 [0.1]	2.19 [8.3] 0.17 [0.1]	2.28 [8.6] 0.27 [0.2]
4.83 [18.3] 0.68 [0.5]	5.56 [21.0] 0.77 [0.6]	5.69 [21.5] 0.94 [0.7]		2.91 [11.0] 0.41 [0.3]	3.64 [13.8] 0.5 [0.4]	3.8 [14.4] 0.67 [0.5]		1.95 [7.4] 0.31 [0.2]	2.68 [10.1] 0.37 [0.3]	2.84 [10.8] 0.5 [0.4]		1.37 [5.2] 0.25 [0.2]	2.1 [7.9] 0.3 [0.2]	2.26 [8.6] 0.4 [0.3]
3.8 [14.4] 1.3 [1.0]	5.45 [20.6] 1.25 [0.9]	5.65 [21.4] 1.42 [1.1]		2.44 [9.2] 0.74 [0.6]	3.53 [13.4] 0.83 [0.6]	3.78 [14.3] 1 [0.7]		1.48 [5.6] 0.55 [0.4]	2.57 [9.7] 0.6 [0.4]	2.82 [10.7] 0.7 [0.5]			1.99 [7.5] 0.5 [0.4]	2.24 [8.5] 0.6 [0.4]

NOTE: Consult your Roper Area Sales Manager for operation in the ranges indicated by the yellow colored areas.

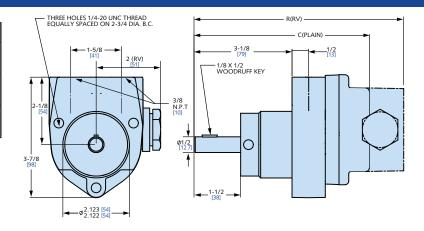
	1200	RPM				900 RPM					720 RPM		
30	100	1000	5000	30	100	1000	5000	10000	30	100	1000	5000	10000
6.8 [25.7] 0.48 [0.4]	7.1 [26.9] 0.48 [0.4]	7.4 [28.0] 0.7 [0.5]	7.5 [28.4] 1.04 [0.8]	4.9 [18.5] 0.34 [0.3]	5.2 [19.7] 0.34 [0.3]	5.5 [20.8] 0.49 [0.4]	5.6 [21.2] 0.71 [0.5]	5.6 [21.2] 0.85 [0.6]	3.8 [14.4] 0.25 [0.2]	4.1 [15.5] 0.25 [0.2]	4.4 [16.7] 0.35 [0.3]	4.4 [16.7] 0.48 [0.4]	4.5 [17.0] 0.57 [0.4]
6 [22.7] 0.7 [0.5]	6.7 [25.4] 0.7 [0.5]	7.2 [27.3] 0.92 [0.7]	7.4 [28.0] 1.26 [0.9]	4.1 [15.5] 0.5 [0.4]	4.8 [18.2] 0.5 [0.4]	5.3 [20.1] 0.65 [0.5]	5.5 [20.8] 0.87 [0.6]	5.5 [20.8] 1.01 [0.8]		3.6 [13.6] 0.38 [0.3]	4.2 [15.9] 0.48 [0.4]	4.4 [16.7] 0.61 [0.5]	4.4 [16.7] 0.7 [0.5]
	6 [22.7] 0.92 [0.7]	7 [26.5] 1.14 [0.9]	7.3 [27.6] 1.48 [1.1]		4.1 [15.5] 0.67 [0.5]	5.1 [19.3] 0.82 [0.6]	5.4 [20.4] 1.04 [0.8]	5.4 [20.4] 1.18 [0.9]			4 [15.1] 0.62 [0.5]	4.3 [16.3] 0.75 [0.6]	4.3 [16.3] 0.84 [0.6]
10.1 [38.2] 0.6 [0.4]	10.4 [39.4] 0.6 [0.4]	10.7 [40.5] 0.8 [0.6]	10.7 [40.5] 1.2 [0.9]	7.4 [28.0] 0.4 [0.3]	7.7 [29.1] 0.4 [0.3]	8 [30.3] 0.6 [0.4]	8 [30.3] 0.8 [0.6]	8.1 [30.7] 0.9 [0.7]	5.8 [22.0] 0.3 [0.2]	6.1 [23.1] 0.3 [0.2]	6.3 [23.8] 0.4 [0.3]	6.4 [24.2] 0.6 [0.4]	6.4 [24.2] 0.6 [0.4]
9.2 [34.8] 1 [0.7]	9.9 [37.5] 1 [0.7]	10.5 [39.7] 1.1 [0.8]	10.6 [40.1] 1.5 [1.1]	6.5 [24.6] 0.6 [0.4]	7.2 [27.3] 0.6 [0.4]	7.8 [29.5] 0.8 [0.6]	7.9 [29.9] 1 [0.7]	8 [30.3] 1.1 [0.8]	4.9 [18.5] 0.4 [0.3]	5.6 [21.2] 0.5 [0.4]	6.2 [23.5] 0.6 [0.4]	6.3 [23.8] 0.7 [0.5]	6.4 [24.2] 0.8 [0.6]
8.2 [31.0] 1.3 [1.0]	9.3 [35.2] 1.3 [1.0]	10.3 [39.0] 1.5 [1.1]	10.6 [40.1] 1.8 [1.3]		6.6 [25.0] 0.9 [0.7]	7.6 [28.8] 1 [0.7]	7.9 [29.9] 1.2 [0.9]	7.9 [29.9] 1.8 [1.3]		5 [18.9] 0.7 [0.5]	6 [22.7] 0.8 [0.6]	6.2 [23.5] 0.9 [0.7]	6.3 [23.8] 1 [0.7]
13.6 [51.5] 0.9 [0.7]	14.4 [54.5] 1 [0.7]	15.2 [57.5] 1.2 [0.9]	15.4 [58.3] 1.5 [1.1]	9.7 [36.7] 0.6 [0.4]	10.5 [39.7] 0.6 [0.4]	11.3 [42.8] 0.8 [0.6]	11.5 [43.5] 1 [0.7]	11.6 [43.9] 1.2 [0.9]	7.4 [28.0] 0.4 [0.3]	8.2 [31.0] 0.5 [0.4]	8.9 [33.7] 0.6 [0.4]	9.2 [34.8] 0.8 [0.6]	9.2 [34.8] 0.9 [0.7]
12.1 [45.8] 1.3 [1.0]	13.6 [51.5] 1.4 [1.0]	14.9 [56.4] 1.6 [1.2]	15.2 [57.5] 2 [1.5]		9.7 [36.7] 1 [0.7]	11 [41.6] 1.1 [0.8]	11.3 [42.8] 1.4 [1.0]	11.4 [43.2] 1.5 [1.1]		7.3 [27.6] 0.7 [0.5]	8.6 [32.6] 0.8 [0.6]	9 [34.1] 1 [0.7]	9.1 [34.4] 1.2 [0.9]
	12.7 [48.1] 1.9 [1.4]	14.6 [55.3] 2.1 [1.6]	15.1 [57.2] 2.4 [1.8]		8.8 [33.3] 1.3 [1.0]	10.7 [40.5] 1.4 [1.0]	11.2 [42.4] 1.7 [1.3]	11.3 [42.8] 1.9 [1.4]		6.4 [24.2] 1 [0.7]	8.3 [31.4] 1.1 [0.8]	8.9 [33.7] 1.3 [1.0]	9 [34.1] 1.4 [1.0]
17.4 [65.9] 1.2 [0.9]	18.8 [71.2] 1.3 [1.0]	20.1 [76.1] 1.4 [1.0]	20.4 [77.2] 1.8 [1.3]	12.2 [46.2] 0.8 [0.6]	13.6 [51.5] 0.8 [0.6]	14.9 [56.4] 1 [0.7]	15.2 [57.5] 1.3 [1.0]	15.3 [57.9] 1.5 [1.1]	9.1 [34.4] 0.6 [0.4]	10.5 [39.7] 0.6 [0.4]	11.8 [44.7] 0.7 [0.5]	12.1 [45.8] 1 [0.7]	12.2 [46.2] 1.1 [0.8]
	17.6 [66.6] 1.9 [1.4]	19.6 [74.2] 2 [1.5]	20.2 [76.5] 2.4 [1.8]		12.4 [46.9] 1.3 [1.0]	14.4 [54.5] 1.4 [1.0]	15 [56.8] 1.8 [1.3]	15.2 [57.5] 2 [1.5]		9.3 [35.2] 1 [0.7]	11.3 [42.8] 1.1 [0.8]	11.9 [45.0] 1.3 [1.0]	12.1 [45.8] 1.5 [1.1]
	16.5 [62.5] 2.5 [1.9]	19.2 [72.7] 2.6 [1.9]	20 [75.7] 3 [2.2]		11.3 [42.8] 1.7 [1.3]	14 [53.0] 1.9 [1.4]	14.8 [56.0] 2.2 [1.6]	15 [56.8] 2.4 [1.8]			10.9 [41.3] 1.5 [1.1]	11.7 [44.3] 1.7 [1.3]	11.9 [45.0] 1.9 [1.4]
21.3 [80.6] 1.5 [1.1]	23.4 [88.6] 1.6 [1.2]	25.3 [95.8] 1.7 [1.3]	25.9 [98.0] 2.4 [1.8]	14.7 [55.6] 1.1 [0.8]	16.8 [63.6] 1.1 [0.8]	18.7 [70.8] 1.2 [0.9]	19.3 [73.1] 1.7 [1.3]	19.4 [73.4] 2 [1.5]		12.8 [48.5] 0.8 [0.6]	14.8 [56.0] 0.9 [0.7]	15.3 [57.9] 1.3 [1.0]	15.6 [59.1] 1.5 [1.1]
	21.8 [82.5] 2.4 [1.8]	24.7 [93.5] 2.5 [1.9]	25.6 [96.9] 3.2 [2.4]		15.2 [57.5] 1.7 [1.3]	18.1 [68.5] 1.8 [1.3]	19 [71.9] 2.3 [1.7]	19.2 [72.7] 2.5 [1.9]		11.2 [42.4] 1.3 [1.0]	14.2 [53.8] 1.4 [1.0]	15 [56.8] 1.7 [1.3]	15.2 [57.5] 1.9 [1.4]
	20.2 [76.5] 3.1 [2.3]	24.2 [91.6] 3.3 [2.5]	25.3 [95.8] 4 [3.0]			17.6 [66.6] 2.4 [1.8]	18.7 [70.8] 2.9 [2.2]	19 [71.9] 3.1 [2.3]			13.6 [51.5] 1.9 [1.4]	14.7 [55.6] 2.2 [1.6]	15 [56.8] 2.4 [1.8]
26.1 [98.8] 1.9 [1.4]	29 [109.8] 2 [1.5]	31.6 [119.6] 2.1 [1.6]	32.3 [122.3] 2.9 [2.2]	17.9 [67.8] 1.4 [1.0]	20.8 [78.7] 1.4 [1.0]	23.3 [88.2] 1.6 [1.2]	24 [90.8] 2.1 [1.6]	24.2 [91.6] 2.5 [1.9]		15.8 [59.8] 1 [0.7]	18.4 [69.7] 1.2 [0.9]	19.1 [72.3] 1.6 [1.2]	19.3 [73.1] 1.8 [1.3]
	26.9 [101.8] 2.9 [2.2]	30.8 [116.6] 3.1 [2.3]	31.9 [120.8] 3.9 [2.9]		18.7 [70.8] 2.1 [1.6]	22.6 [85.6] 2.3 [1.7]	23.7 [89.7] 2.8 [2.1]	24 [90.8] 3.2 [2.4]			17.6 [66.6] 1.8 [1.3]	18.7 [70.8] 2.2 [1.6]	19 [71.9] 2.4 [1.8]
		30.1 [113.9] 4 [3.0]	31.6 [119.6] 4.8 [3.6]			21.9 [82.9] 3 [2.2]	23.3 [88.2] 3.5 [2.6]	23.7 [89.7] 3.9 [2.9]			16.9 [64.0] 2.3 [1.7]	18.4 [69.7] 2.7 [2.0]	18.8 [71.2] 3.1 [2.3]
31 [117.3] 2.3 [1.7]	34.5 [130.6] 2.3 [1.7]	37.8 [143.1] 2.5 [1.9]	38.7 [146.5] 3.4 [2.5]		24.6 [93.1] 1.7 [1.3]	27.9 [105.6] 1.8 [1.3]	28.8 [109.0] 2.5 [1.9]	29.1 [110.2] 2.9 [2.2]		18.7 [70.8] 1.3 [1.0]	22 [83.3] 1.4 [1.0]	22.9 [86.7] 1.9 [1.4]	23.1 [87.4] 2.2 [1.6]
	32 [121.1] 3.5 [2.6]	36.9 [139.7] 3.7 [2.8]	38.3 [145.0] 4.6 [3.4]		22.1 [83.7] 2.5 [1.9]	27 [102.2] 2.7 [2.0]	28.4 [107.5] 3.3 [2.5]	28.7 [108.6] 3.7 [2.8]			21.1 [79.9] 2.1 [1.6]	22.4 [84.8] 2.6 [1.9]	22.8 [86.3] 2.9 [2.2]
		36 [136.3] 4.85 [3.6]	37.9 [143.5] 5.8 [4.3]			26.1 [98.8] 3.5 [2.6]	28 [106.0] 4.2 [3.1]	28.4 [107.5] 4.6 [3.4]			20.2 [76.5] 2.8 [2.1]	22 [83.3] 3.3 [2.5]	22.5 [85.2] 3.6 [2.7]
41.3 [156.3] 2.8 [2.1]	45.1 [170.7] 3 [2.2]	48.5 [183.6] 3.3 [2.5]	49.5 [187.4] 4.9 [3.7]		32.5 [123.0] 2.1 [1.6]	35.9 [135.9] 2.3 [1.7]	36.9 [139.7] 3.2 [2.4]	37.2 [140.8] 4 [3.0]		24.94 [94.4] 1.5 [1.1]	28.3 [107.1] 1.6 [1.2]	29.3 [110.9] 2.3 [1.7]	29.6 [112.0] 2.8 [2.1]
	42.1 [159.4] 4.4 [3.3]	47.5 [179.8] 4.7 [3.5]	48.9 [185.1] 6.3 [4.7]		29.5 [111.7] 3.2 [2.4]	34.9 [132.1] 3.4 [2.5]	36.3 [137.4] 4.3 [3.2]	36.8 [139.3] 5.1 [3.8]			27.3 [103.3] 2.6 [1.9]	28.7 [108.6] 3.3 [2.5]	29.2 [110.5] 3.8 [2.8]
		46.7 [176.8] 6.3 [4.7]	48.6 [184.0] 7.9 [5.9]			34.1 [129.1] 4.4 [3.3]	36 [136.3] 5.3 [4.0]	36.5 [138.2] 6.1 [4.5]			26.5 [100.3] 3.5 [2.6]	28.4 [107.5] 4.2 [3.1]	28.9 [109.4] 4.7 [3.5]

 $\textbf{NOTE:} \ \ \textbf{An outboard ball bearing is recommended for viscosities below 40 ssu.}$

A Series Dimensions

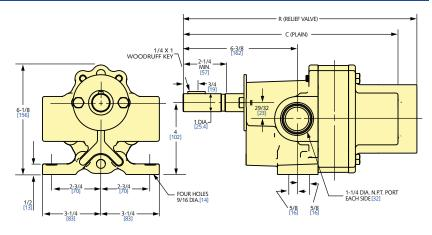
SIZE 005 THROUGH 02 (flange mounted)

PUMP	С	R	PUMP	С	R
17A-005	5-9/16 [141]		18A-01		6-15/16 [176]
18A-005		6-3/4 [171]	17A-02	6-3/16 [157]	
17A-01	5-13/16 [148]		18A-02		7-3/8 [187]



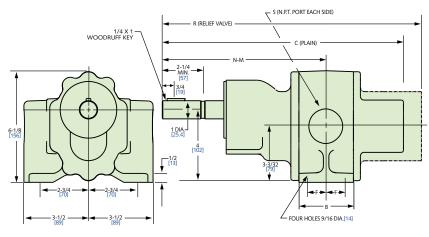
SIZE 06 THROUGH 16 (foot mounted)

PUMP	С	R	PUMP	С	R
1A-06	10-15/32 [266]		1A-12	11-5/16 [287]	
2A-06		12-5/32 [309]	2A-12		13 [330]
1A-08	10-3/4 [273]		1A-16	11-7/8 [301]	
2A-08		12-7/16 [316]	2A-16		13-9/16 [344]

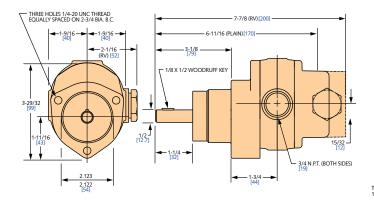


SIZE 21 THROUGH 40 (foot mounted)

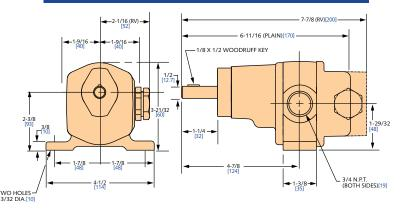
PUMP	В	С	F	N-M	R	S
1A-21	3 [76]	12-5/8 [321]	1 [25]	9 [229]		1-1/2 [38]
2A-21	3 [76]		1 [25]	9 [229]	14-5/16 [364]	1-1/2 [38]
1A-27	3-3/4 [95]	13-3/8 [340]	1-3/8 [35]	9-3/8 [238]		2 [51]
2A-27	3-3/4 [95]		1-3/8 [35]	9-3/8 [238]	15-1/16 [382]	2 [51]
1A-32	4-1/2 [114]	14-1/8 [359]	1-3/4 [44]	9-3/4 [248]		2 [51]
2A-32	4-1/2 [114]		1-3/4 [44]	9-3/4 [248]	15-13/16 [402]	2 [51]
1A-40	4-1/2 [114]	14-1/8 [359]	1-3/4 [44]	9-3/4 [248]		2 [51]
2A-40	4-1/2 [114]		1-3/4 [44]	9-3/4 [248]	15-13/16 [402]	2 [51]



SIZE 003 (flange mounted)

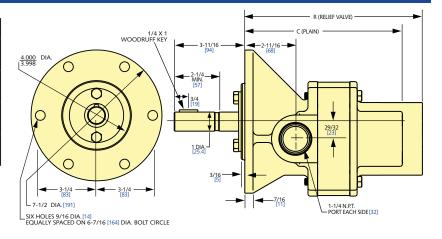


SIZE 003 (foot mounted)



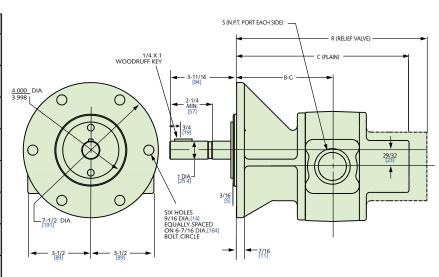
SIZE 06 THROUGH 16 (flange mounted)

PUMP	С	R	PUMP	С	R
17A-06	6-25/32 [172]		17A-12	7-5/8 [194]	
18A-06		8-15/32 [215]	18A-12		9-5/16 [237]
17A-08	7-1/16 [179]		17A-16	8-3/16 [208]	
18A-08		8-3/4 [222]	18A-18		9-3/4 [248]



SIZE 21 THROUGH 40 (flange mounted)

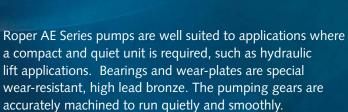
PUMP	С	B-G	R	S
17A-21	8-15/16 [227]	5-5/16 [135]		1-1/2 [38]
18A-21		5-5/16 [135]	10-5/8 [270]	1-1/2 [38]
17A-27	9-11/16 [246]	5-11/16 [144]		2 [51]
18A-27		5-11/16 [144]	11-3/8 [289]	2 [51]
17A-32	10-7/16 [265]	6-1/16 [154]		2 [51]
18A-32		6-1/16 [154]	12-1/8 [308]	2 [51]
17A-40	10-7/16 [265]	6-1/16 [154]		2 [51]
18A-40		6-1/16 [154]	12-1/8 [308]	2 [51]





AE Series Pumps

Low Pressure • Capacities to 130 GPM Pressures to 300 PSI



They can be operated at various speeds, depending on the conditions of installation.

SIZES AVAILABLE

19	019	Gallons	Per	Revolution
29	029	Gallons	Per	Revolution
54	054	Gallons	Per	Revolution
75	075	Gallons	Per	Revolution



MATERIALS OF CONSTRUCTION

Standard Fitted

Housing	Cast Iron
Gears	Hardened Steel
Bearings	Bronze
Shafts	Hardened Steel

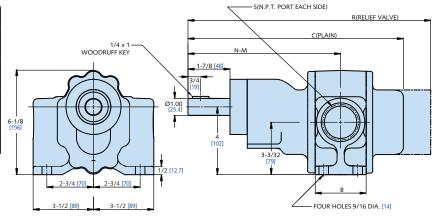
SIZE		RPM	3	3600 RP/	M	1	800 RPA	Λ		1200	RPM		900 RPM			720 RPM				
Pump	PSI [bar]	SSU	30	100	1000	30	100	1000	30	100	1000	10,000	30	100	100	10,000	30	100	1000	10,000
	50 [3.5]	GPM [l/min] HP [KW]	60 [227] 3.9 [2.9]	63 [238] 3.9 [2.9]	64 [242] 3.9 [5.1]	28 [106] 1.5 [1.1]	31 [117] 1.5 [1.1]	32 [121] 2.2 [1.6]	17 [64] 1.1 [0.8]	20 [76] 1.1 [0.8]	21 [79] 1.3 [1.0]	22 [83] 2.2 [1.6]	11 [42] 0.8 [0.6]	14 [53] 0.8 [0.6]	15 [57] 1.0 [0.7]	16 [61] 1.5 [1.1]	7 [26] 0.6 [0.4]	10 [38] 0.6 [0.4]	11 [42] 0.8 [0.6]	12 [45] 1.2 0.9]
19	100 [6.9]	GPM [l/min] HP [KW]	58 [220] 5.8 [4.3]	62 [235] 5.8 [4.3]	63 [238] 8.8 [6.6]	26 [98] 2.4 [1.8]	30 [114] 2.4 [1.8]	31 [117] 3.1 [2.3]	15 [57] 1.8 [1.3]	19 [72] 1.8 [1.3]	20 [76] 2.0 [1.5]	21 [79] 2.9 [2.2]	9 [34] 1.3 [1.0]	13 [49] 1.3 [1.0]	14 [53] 1.5 [1.1]	15 [57] 2.0 [1.5]	5 [19] 1.0 [0.7]	9 [34] 1.0 [0.7]	10 [38] 1.2 [0.9]	11 [42] 1.6 [1.2]
	200 [13.8]	GPM [l/min] HP [KW]		59 [223] 9.6 [7.2]	62 [235] 12.6 [9.4]		27 [102] 4.3 [3.2]	30 [114] 5.0 [3.7]		16 [61] 3.1 [2.3]	19 [72] 3.3 [2.5]	20 [76] 4.2 [3.1]		10 [38] 2.3 [1.7]	13 [49] 2.5 [1.9]	14 [53] 3.0 [2.2]		6 [23] 1.7 [1.3]	9 [34] 1.9 [1.4]	10 [38] 2.3 [1.7]
	300 [20.7]	GPM [l/min] HP [KW]			61 [231] 16.5 [12.3]			29 [110] 7.0 [5.2]			18 [68] 4.6 [3.4]	19 [72] 5.5 [4.1]			12 [45] 3.5 [2.6]	13 [49] 4.0 [3.0]			8 [30] 2.7 [2.0]	9 [34] 3.1 [2.3]
	50 [3.5]	GPM [l/min] HP [KW]	98 [371] 7.8 [5.8]	102 [386] 7.8 [5.8]	105 [397] 12.0 [8.9]	45 [170] 2.7 [2.0]	49 [185] 2.7 [2.0]	52 [197] 3.7 [2.8]	28 [106] 1.6 [1.2]	31 [117] 1.6 [1.2]	34 [129] 2.1 [1.6]		19 [72] 1.0 [0.7]	22 [83] 1.0 [0.7]	25 [95] 1.3 [1.0]	25.5 [97] 2.1 [1.6]	14 [5.3] 0.75 [0.6]	17 [64] 0.75 [0.6]	20 [76] 0.95 [0.7]	20.5 [78] 1.4 [1.0]
29	100 [6.9]	GPM [l/min] HP [KW]	95 [360] 17.0 [12.7]	100 [379] 12.0 [8.9]	104 [394] 15.0 [11.4]	42 [159] 6.5 [4.8]	47 [178] 5.0 [3.7]	51 [193] 5.5 [4.1]	24 [91] 2.8 [2.1]	29 [110] 2.6 [1.9]	33 [125] 3.1 [2.3]	34.3 [130] 4.3 [3.2]	15 [57] 2.2 [1.6]	20 [76] 2.0 [1.5]	24 [91] 2.3 [1.7]	25.3 [96] 3.1 [2.3]		15 [57] 1.5 [1.1]	19 [72] 1.7 [1.3]	20.3 [77] 2.2 [1.6]
	200 [13.8]	GPM [l/min] HP [KW]		96 [363] 18.0 [13.4]	103 [390] 22.0 [16.4]		43 [163] 9.0 [6.7]	50 [189] 9.5 [7.1]		25 [95] 5.0 [3.7]	32 [121] 5.5 [4.1]			16 [61] 3.9 [2.9]	23 [87] 4.2 [3.1]	25.1 [95] 4.9 [3.7]			18 [68] 3.1 [2.3]	20.1 [76] 3.7 [2.8]
	300 [20.7]	GPM [l/min] HP [KW]			102 [386] 29.0 [21.6]			49 [185] 13.5 [10.1]			31 [117] 8.5 [6.3]	34 [129] 9.6 [7.2]			22 [83] 5.9 [4.4]	25 [95] 6.6 [4.9]				20 [76] 5.1 [3.8]
	50 [3.5]	GPM [l/min] HP [KW]				83 [314] 4.5 [3.4]	93 [352] 4.5 [3.4]	100 [379] 6.2 [4.6]	50 [189] 3.1 [2.3]	60 [227] 3.1 [2.3]	67 [254] 3.7 [2.8]	68 [257] 5.3 [4.0]	31 [117] 2.4 [1.8]	41 [155] 2.4 [1.8]	48 [182] 2.8 [2.1]	49 [] 3.8 [2.8]	22 [83] 1.5 [1.1]	32 [121] 1.5 [1.1]	39 [148] 1.9 [1.4]	40 [151] 2.8 [2.1]
54	100 [6.9]	GPM [l/min] HP [KW]				71 [269] 12.0 [8.9]			40 [151] 5.1 [3.8]	54 [204] 4.9 [3.7]	65 [246] 5.6 [4.2]	67 [254] 7.3 [5.4]	20 [76] 3.8 [2.8]	35 [132] 3.6 [2.7]	46 [174] 4.0 [3.0]	48 [182] 5.0 [3.7]		26 [98] 2.8 [2.1]	37 [140] 3.1 [2.3]	39 [148] 4.0 [3.0]
	200 [13.8]	GPM [l/min] HP [KW]								44 [167] 9.6 [7.2]	62 [235] 11.0 [8.2]	66 [250] 12.0 [8.9]		25 [95] 7.5 [5.6]	43 [163] 8.0 [6.0]	47 [178] 9.0 [6.7]			35 [132] 5.8 [4.3]	38 [144] 6.2 [4.6]
	300 [20.7]	GPM [l/min] HP [KW]									60 [227] 16.0 [11.9]	65 [246] 17.0 [12.7]			40 [151] 11.0 [8.2]	46[174] 12.0 [8.9]				37 [140] 9.0 [6.7]
	50 [3.5]	GPM [l/min] HP [KW]							65 [246] 3.8 [2.8]	77 [291] 3.8 [2.8]	86 [326] 4.5 [3.4]	88 [333] 7.0 [5.2]	43 [163] 3.0 [2.2]	54 [204] 3.0 [2.2]	64 [242] 3.6 [2.7]	67 [254] 5.1 [3.8]		40 [151] 2.2 [1.6]	49 [185] 2.7 [2.0]	52 [197] 3.6 [2.7]
75	100 [6.9]	GPM [l/min] HP [KW]							49 [185] 7.5 [5.6]	68 [257] 7.0 [5.2]	83 [314] 8.5 [6.3]	87 [329] 10.0 [7.5]	27 [102] 5.8 [4.3]	46 [174] 5.6 [4.2]	61 [231] 6.0 [4.5]	66 [250] 8.0 [6.0]		31 [117] 4.2 [3.1]	47 [178] 4.7 [3.5]	51 [193] 5.6 [4.2]
75	200 [13.8]	GPM [l/min] HP [KW]								52 [197] 13.0 [9.7]	79 [299] 14.0 [10.4]	86 [326] 16.0 [11.9]		30 [114] 9.5 [7.1]	57 [216] 10.0 [7.5]	65 [246] 11.0 [8.2]			42 [159] 7.6 [5.7]	50 [189] 8.6 [6.4]
	300 [20.7]	GPM [l/min] HP [KW]									76 [288] 20.0 [14.9]	85 [322] 22.0 [16.4]			54 [204] 15.0 [11.2]	64 [242] 16.0 [11.9]				49 [185] 13.0 [9.7]

NOTE: Consult your local Roper Pump Company representative for operation in the range indicated by the yellow colored areas.

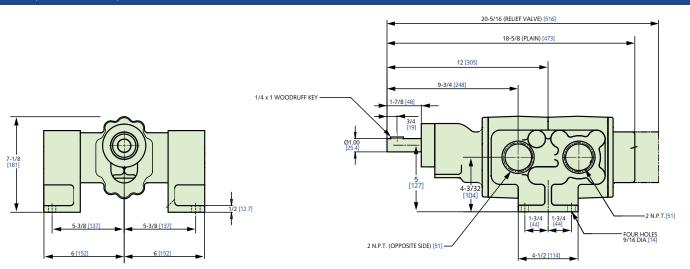
AE Series Dimensions

SIZE 19 THROUGH 29 (foot mounted)

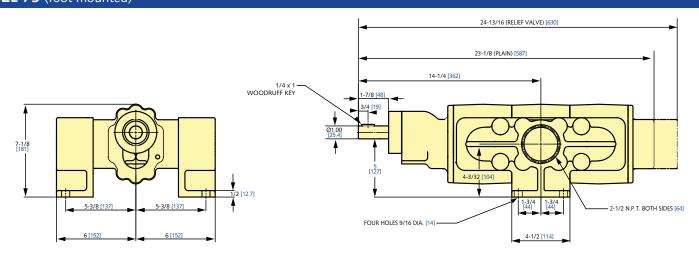
PUMP	В	С	F	N-M	R	S
1AE-19	3 [76]	12-5/8 [321]	1 [25]	9 [229]		1-1/2 [38]
2AE-19	3 [76]		1 [25]	9 [229]	14-13/16 [376]	1-1/2 [38]
1AE-29	4-1/2 [114]	14-1/8 [359]	1-3/4 [44]	9-3/4 [248]		2 [51]
1AE-29	4-1/2 [114]		1-3/4 [44]	9-3/4 [248]	15-13/16 [402]	2 [51]



SIZE 54 (foot mounted)



SIZE 75 (foot mounted)





THE LEADING FORCE behind liquids[™] since 1857



Roper Pump Company is a global supplier of high quality positive displacement pumps, designed to handle a broad range of industrial applications. In addition to helical gear pumps and progressing cavity pumps, we design and develop numerous custom pumps for customers with unique and demanding applications.

From a small pump company founded in 1857, Roper Pump Company has grown into a technological leader. With a large installed base, we have both the knowledge and experience to help you solve your most challenging pumping problems...and our strong global distribution network ensures that your needs are met on time, every time.

Our Markets



INDUSTRIAL

Roper Pump Company's rugged and dependable range of positive displacement pumps provides versatile pumping solutions for even the most challenging industrial applications.



TRANSPORT

With over a century of experience in liquid cargo transfer, Roper Pump Company has always been trusted to load and unload your tankers quickly and safely.



POWER GENERATION

For reliable operation of engines, compressors and turbines, thousands of customers depend on Roper Pump Company fuel pumps, lube pumps and liquid fuel flow dividers.



OIL & GAS

Roper Pump Company has numerous pumping solutions from the well to the refinery. Our industry leading DragonSlayer® Power Sections allow mud motors to run longer at unprecedented temperatures and depths.

Roper Pump Company PO Box 269, 3475 Old Maysville Road Commerce, GA 30529 USA

Customer Service: 706-336-3359 Technical Support: 706-336-3334 Fax: 706-335-5490

sales@roperpumps.com www.roperpumps.com

©2008 by Roper Pump Company Roper Pumps® and DragonSlayer® are registered trademarks of Roper Pump Company.
THE LEADING FORCE behind liquids™ is a trademark of Roper Pump Company.

DOC# PB-A-E-R1